Compassion in the workplace

Fostering a compassionate environment for colleagues, partners, and the public

Objectives



Define compassion in the workplace and its connection to social health

Emphasizing the importance of grace



How to exercise workplace compassion



Gain a deeper understanding of the compassion workplace model

MENTI SURVEY TIME!

Go to www.menti.com and use the code 5008 0986

What thoughts, feelings, and sensations are you feeling at this time?



Social Health

"Social health is more than just the prevention of mental illness and social problems. Being socially healthy means an increased degree of happiness including a sense of belonging and concern for others."

- National Health Portal of India

Going Forward with Grace

Compassion in our work is a matter of grace



What does grace in our work look like?

Assuming best intentions with colleagues and external partners If only you knew, how much I do...do go through



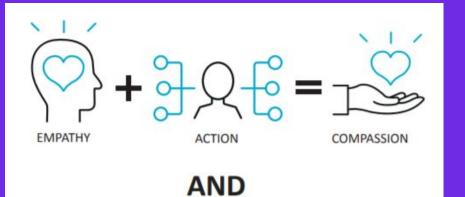
NASTAD 2022 Annual Meeting

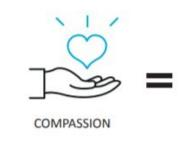
How does compassion inform our work?

Compassion centers on the human experience.

Compassion builds trust

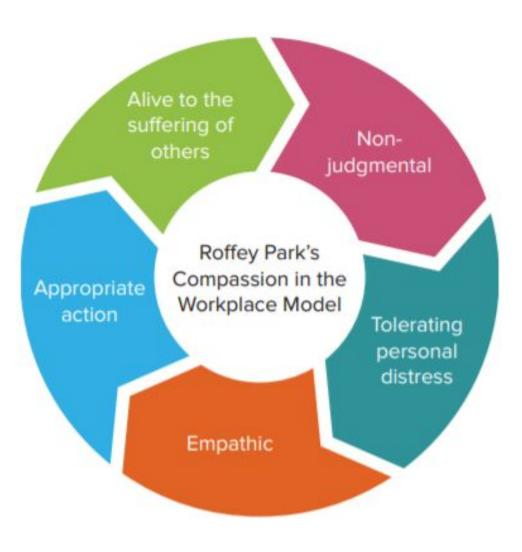
From Empathy to Improvement







ROFFEY PARK'S COMPASSION IN THE WORKPLACE MODEL





Implementing Strategic Visions to End the Epidemics

Group Activity

 Using Park's Compassion in the Workplace Model, take 10 minutes to think through some examples of compassion in each of these pillars.

What is the key to workplace compassion?



Self-compassion

May I, you be free from sorrow and pain

May I, you find ease in this struggle May I, you find peace and healing May I, you find openness of heart

Initiation

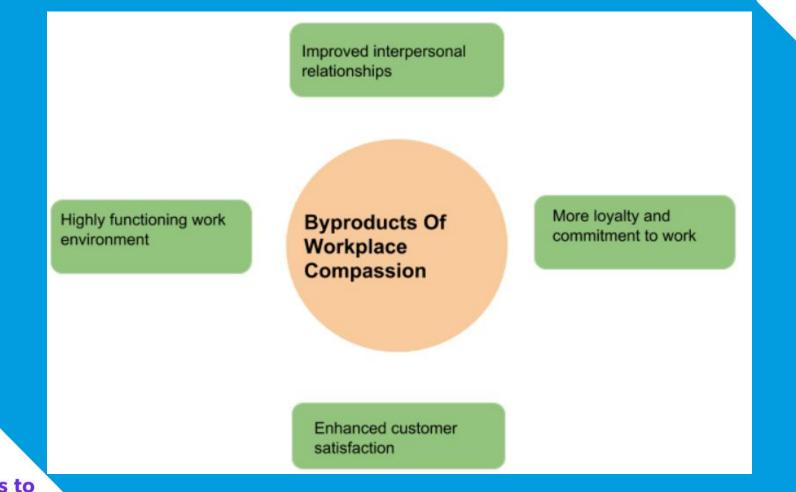
THOUGHTFULNESS



Examples of compassion in the public health workplace

- Health Justice's Deconstructing Racism training
 - Starting a meeting by addressing thoughts, feelings, and sensations
 - Acknowledge vicarious trauma and make impactful changes to address it

Evidence for compassion in the workplace



Implementing Strategic Visions to End the Epidemics

(Fowler & Christakis, 2010; Goetz, Keltner, & Simon-Thomas, 2010)

How do we measure workplace compassion?





Consistent assessment of personal practices



Community feedback

Survey Time!

Go to www.mentl.com and use the code 7731 8937

How will you adopt/model compassion in the workplace?